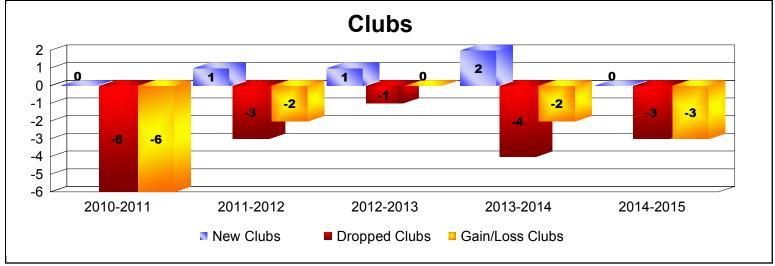
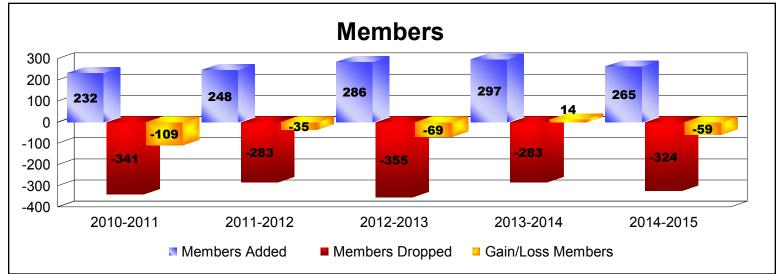
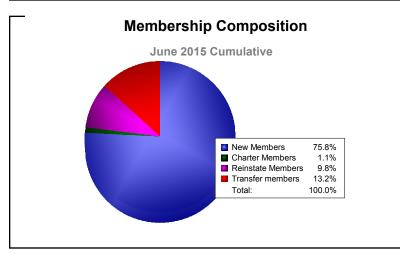
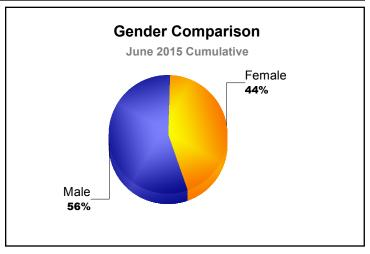
District 35 I As of June 2015 Cumulative

Year	New Clubs	Dropped Clubs	Gain/ Loss Clubs	New Members	Charter Members	Reinstate Members	Transfer Members	Total Member Added	Total Members Dropped	Gain/ Loss Members
2010-2011	0	-6	-6	182	0	25	25	232	-341	-109
2011-2012	1	-3	-2	164	32	20	32	248	-283	-35
2012-2013	1	-1	0	147	98	10	31	286	-355	-69
2013-2014	2	-4	-2	200	55	16	26	297	-283	14
2014-2015	0	-3	-3	201	3	26	35	265	-324	-59
Average	1	-3	-3	179	38	19	30	266	-317	-52









MBR0065 Page 1 of 1 7/23/2015 9:10:52AM